Environmental & Specification Data



PAL/1

Product Description

The Paloma family offers adaptability in a world in which the old boundaries that defined the working day have changed. Ergonomic comfort combines with world-class attention to detail and a choice of finishes and options to bring you a range of seating that is every bit as agile as your workplace

Crafted contours enhanced by beautiful upholstery. With its essential quality and timeless design, Paloma is tailor-made for the modern workspace.

Product Specification

- Paloma Meeting chair
- Steel Tubular 4 leg

🛆 Recycled Content 🛆 Recyclable Content

PAL/1

Disclaimer: This data is based on

Numbers may vary based on the exact options selected.

- Steel 4 leg frame available in any of the standard 8 Boss RAL colours.
- Available in fabric or leather
- 645 mm • Two Tone options also available - POA 25.5 inches • Depth

Q Material Data & Environmental Breakdown

Product Dimensions

Height

• Width

790 mm

620 mm

59.93%

24.25 inches

31.25inches

Seat Height 460 mm 18.25 inches

- Seat Depth . 460 mm 18.25 inches
- Seat Width 520 mm 20.5 inches

79.84%

WOC Emission Tests

This product is tested and is compliant with:

Seating Clean Air Gold ANSI/BIFMA e3-2019e, Sections 7.6.1, 7.6.2, 7.6.3.

Technical Certifications Â

BS EN 16139: 2013 TL1

٢ **Fire Requirements**

Polyurethane foam meets BS 5852: Part 2 We recommend the use of wool or BS EN 1021-Crib 5 synthetic fabrics

Product Assets

We have a range of assets available for this and other products that you can find via this link: Resource Library

Company Certifications & Accreditations

Boss Design have achieved the following standards and accreditations:

- ISO 14001
- ISO 9001
- ISO 18001
- FSC® Chain of Custody Certification
- PEFC[®] Chain of Custody (Lyndon Design)
- FIRA Membership
- FISP Full Membership
- Returnable Packaging: CFC & HCFC Free



Materials	Weight (kg)	Weight (%)	Recycled Content (%)	Recyclability (%)	Provenance
CMHR Foam	2.25	20.16	0	0	UK
Mild Steel	6.69	59.93	100	100	UK
Plywood	2.21	19.80	0	100	UK
PE	0.013	0.12	0	100	Sweden
Totals	11.16kg	100%	59.93%	79.84%	



N.B. N.B. Carbon Footprint calculations made cover the cradle-to-gate phases of a typical product lifecycle assessment. The calculations are based on Boss operational data and average emission factors validated by thirdparty open data sources.

35.60 kg CO₂e







Environmental & Specification Data



PAL/2

Product Description

The Paloma family offers adaptability in a world in which the old boundaries that defined the working day have changed. Ergonomic comfort combines with world-class attention to detail and a choice of finishes and options to bring you a range of seating that is every bit as agile as your workplace

Crafted contours enhanced by beautiful upholstery. With its essential quality and timeless design, Paloma is tailor-made for the modern workspace

Product Specification

• Paloma Meeting chair

PAL/2

exact options selected.

- Steel Sled Frame
- the standard 8 Boss RAL colours.
- Two Tone options also available POA
- 645 mm 25.5 inches • Depth

Product Dimensions

Height

• Width

790 mm

605 mm

23.75 inches

31.25 inches

Seat Height 460 mm 18.25 inches

- Seat Depth . 460 mm 18.25 inches
- Seat Width 520 mm 20.5 inches

WOC Emission Tests

This product is tested and is compliant with:

Seating Clean Air Gold ANSI/BIFMA e3-2019e, Sections 7.6.1, 7.6.2, 7.6.3.

Technical Certifications Â

BS EN 16139: 2013 TL1

٢ **Fire Requirements**

Polyurethane foam meets BS 5852: Part 2 We recommend the use of wool or BS EN 1021-Crib 5 synthetic fabrics

Product Assets

We have a range of assets available for this and other products that you can find via this link: Resource Library

Company Certifications & Accreditations

Boss Design have achieved the following standards and accreditations:

- ISO 14001
- ISO 9001
- ISO 18001
- FSC® Chain of Custody Certification
- PEFC[®] Chain of Custody (Lyndon Design)
- FIRA Membership
- FISP Full Membership
- Returnable Packaging: CFC & HCFC Free



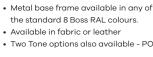


🛆 CO, Measure

N.B. N.B. Carbon Footprint calculations made cover the cradle-to-gate phases of a typical product lifecycle assessment. The calculations are based on Boss operational data and average emission factors validated by thirdparty open data sources.







🛆 Recycled Content 🛆 Recyclable Content Disclaimer: This data is based on 57.62% 78.85% Numbers may vary based on the

Q Material Data & Environmental Breakdown

Materials	Weight (kg)	Weight (%)	Recycled Content (%)	Recyclability (%)	Provenance
CMHR Foam	2.25	21.15	0	0	UK
Mild Steel	6.13	57.62	100	100	UK
Plywood	2.21	20.77	0	100	UK
PE	0.048	0.45	0	100	Sweden
Totals	kg	100%	57.62%	78.85%	

Environmental & Specification Data



PAL/3

Product Description

The Paloma family offers adaptability in a world in which the old boundaries that defined the working day have changed. Ergonomic comfort combines with world-class attention to detail and a choice of finishes and options to bring you a range of seating that is every bit as agile as your workplace

Crafted contours enhanced by beautiful upholstery. With its essential quality and timeless design, Paloma is tailor-made for the modern workspace

Product Specification

• Available in fabric or leather

• Two Tone options also available - POA

• Paloma meeting chair

• Oak timber 4 leg

Product Dimensions

Height 790 mm 31.25 inches

- Seat Height 460 mm 18.25 inches
- Seat Depth . 460 mm
- Depth 605 mm 23.75 inches

• Width

645 mm

25.5 inches

- 18.25 inches • Seat Width
- 520 mm 20.5 inches

WOC Emission Tests

This product is tested and is compliant with:

Seating Clean Air Gold ANSI/BIFMA e3-2019e, Sections 7.6.1, 7.6.2, 7.6.3.

Technical Certifications Â

BS EN 16139: 2013 TL1

٢ **Fire Requirements**

Polyurethane foam meets BS 5852: Part 2 We recommend the use of wool or BS EN 1021-Crib 5 synthetic fabrics

Product Assets

We have a range of assets available for this and other products that you can find via this link: Resource Library

Company Certifications & Accreditations

Boss Design have achieved the following standards and accreditations:

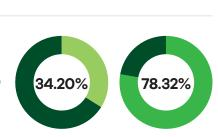
- ISO 14001
- ISO 9001
- ISO 18001
- FSC® Chain of Custody Certification
- PEFC[®] Chain of Custody (Lyndon Design)
- FIRA Membership
- FISP Full Membership
- Returnable Packaging: CFC & HCFC Free





PAL/3

Numbers may vary based on the exact options selected.



Q Material Data & Environmental Breakdown

Materials	Weight (kg)	Weight (%)	Recycled Content (%)	Recyclability (%)	Provenance
CMHR Foam	2.25	21.68	0	0	UK
Mild Steel	3.55	34.20	100	100	UK
Plywood	2.21	21.29	0	100	UK
Oak	2.37	22.83	0	100	Germany
Totals	10.38kg	100%	34.20%	78.32%	



N.B. N.B. Carbon Footprint calculations made cover the cradle-to-gate phases of a typical product lifecycle assessment. The calculations are based on Boss operational data and average emission factors validated by thirdparty open data sources.







Environmental & Specification Data



PAL/4

Product Description

The Paloma family offers adaptability in a world in which the old boundaries that defined the working day have changed. Ergonomic comfort combines with world-class attention to detail and a choice of finishes and options to bring you a range of seating that is every bit as agile as your workplace

Crafted contours enhanced by beautiful upholstery. With its essential quality and timeless design, Paloma is tailor-made for the modern workspace

Product Specification

- Paloma Meeting chair
- Aluminium 4 star

🛆 Recycled Content 🛆 Recyclable Content

PAL/4

Disclaimer: This data is based on

- Metal base frame available in any of the standard 8 Boss RAL colours. • Available in fabric or leather
- Two Tone options also available POA
- 645 mm 25.5 inches • Depth

Product Dimensions

Height

• Width

790 mm

605 mm

28.61%

23.75 inches

31.25 inches

Seat Height 460 mm 18.25 inches

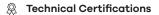
- Seat Depth . 460 mm 18.25 inches
- Seat Width 520 mm 20.5 inches

81.66%

WOC Emission Tests

This product is tested and is compliant with:

Seating Clean Air Gold ANSI/BIFMA e3-2019e, Sections 7.6.1, 7.6.2, 7.6.3.



BS EN 16139: 2013 TL1

٢ **Fire Requirements**

Polyurethane foam meets BS 5852: Part 2 We recommend the use of wool or BS EN 1021-Crib 5 synthetic fabrics

Product Assets

We have a range of assets available for this and other products that you can find via this link: Resource Library

Company Certifications & Accreditations

Boss Design have achieved the following standards and accreditations:

- ISO 14001
- ISO 9001
- ISO 18001
- FSC® Chain of Custody Certification
- PEFC[®] Chain of Custody (Lyndon Design)
- FIRA Membership
- FISP Full Membership
- Returnable Packaging: CFC & HCFC Free





Materials	Weight (kg)	Weight (%)	Recycled Content (%)	Recyclability (%)	Provenance
CMHR Foam	2.25	18.06	0	0	UK
Mild Steel	3.55	28.50	100	100	UK
Plywood	2.21	17.74	0	100	UK
Nylon	0.01	0.08	0	0	Germany
Aluminium	4.4375	35.62	33	100	Italy
Totals	12.46kg	100%	28.61%	81.86%	



N.B. N.B. Carbon Footprint calculations made cover the cradle-to-gate phases of a typical product lifecycle assessment. The calculations are based on Boss operational data and average emission factors validated by thirdparty open data sources.







Environmental & Specification Data



PAL/4/HAT

Product Description

The Paloma family offers adaptability in a world in which the old boundaries that defined the working day have changed. Ergonomic comfort combines with world-class attention to detail and a choice of finishes and options to bring you a range of seating that is every bit as agile as your workplace.

Crafted contours enhanced by beautiful upholstery. With its essential quality and timeless design, Paloma is tailor-made for the modern workspace

Product Specification

- Paloma 4 height adjustable with tilt
- Aluminium mobile 4 star
- Metal base frame available in any of the standard 8 Boss RAL colours.
- Available in fabric or leather
- Two Tone options also available POA 26.5 inches Depth

Product Dimensions

Height 790-910 mm 36.5 inches

• Width

675 mm

750 mm

29.5 inches

- Seat Height 440-560 mm 17-22 inches • Seat Depth
- . 460 mm 18.25 inches
- Seat Width 520 mm 20.5 inches

<u>\$\$\$</u> VOC Emission Tests

This product is tested and is compliant with:

R Technical Certifications

BS EN 16139: 2013 TL1 - Meeting all but 5 star BS EN 16139: 2013 TL1 - lounge 4 star BIFMA X5.4 - LOUNGE CHAIR 4 STAR

٢ **Fire Requirements**

Polyurethane foam meets BS 5852: Part 2 We recommend the use of wool or BS EN 1021-Crib 5 synthetic fabrics

Product Assets

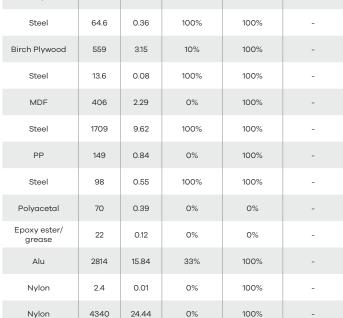
We have a range of assets available for this and other products that you can find via this link: Resource Library

Company Certifications & Accreditations

Boss Design have achieved the following standards and accreditations:

- ISO 14001
- ISO 9001
- ISO 18001
- FSC® Chain of Custody Certification
- FIRA Membership
- FISP Full Membership
- Returnable Packaging: CFC & HCFC Free





CO, Measure

N.B. N.B. Carbon Footprint calculations made cover the cradle-to-gate phases of a typical product lifecycle assessment. The calculations are based on Boss operational data and average emission factors validated by thirdparty open data sources.









Disclaimer: This data is based on PAL/4/HAT Numbers may vary based on the exact options selected.

🛆 Recycled Content 🛆 Recyclable Content 46.58% 99.48%

Q Material Data & Environmental Breakdown							
Materials	Weight (kg)	Weight (%)	Recycled Content (%)	Recyclability (%)	Provenance		
Polyurethane	5250	29.56	100%	100%	-		
Polyurethane	725	4.08	0%	100%	-		
Birch Plywood	1537.4	8.66	10%	100%	-		
Steel	64.6	0.36	100%	100%	-		
Birch Plywood	559	3.15	10%	100%	-		
Steel	13.6	0.08	100%	100%	-		
MDF	406	2.29	0%	100%	-		
Steel	1709	9.62	100%	100%	-		
PP	149	0.84	0%	100%	-		
Steel	98	0.55	100%	100%	-		
Delvasetal	70	0.20	0%	0%			

Seating Clean Air Gold ANSI/BIFMA e3-2019e, Sections 7.6.1, 7.6.2, 7.6.3.

Environmental & Specification Data



PAL/5/HAT

Product Description

The Paloma family offers adaptability in a world in which the old boundaries that defined the working day have changed. Ergonomic comfort combines with world-class attention to detail and a choice of finishes and options to bring you a range of seating that is every bit as agile as your workplace

Crafted contours enhanced by beautiful upholstery. With its essential quality and timeless design, Paloma is tailor-made for the modern workspace

Product Specification

- · Paloma Meeting chair
- Aluminium 5 star with castors
- RAL 9005 or Polished Aluminium
- Two Tone options also available POA
- 645 mm 25.5 inches Depth

Product Dimensions

Height

• Width

30.81%

36.5 inches

- Seat Depth . 460 mm
- Seat Width 520 mm 20.5 inches

81.81%

<u>\$\$\$</u> VOC Emission Tests

This product is tested and is compliant with:

Seating Clean Air Gold ANSI/BIFMA e3-2019e, Sections 7.6.1, 7.6.2, 7.6.3.

Technical Certifications Â

BS EN 16139: 2013 TL1

٢ **Fire Requirements**

Polyurethane foam meets BS 5852: Part 2 We recommend the use of wool or BS EN 1021-Crib 5 synthetic fabrics

Product Assets

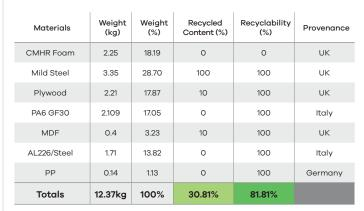
We have a range of assets available for this and other products that you can find via this link: Resource Library

Company Certifications & Accreditations

Boss Design have achieved the following standards and accreditations:

- ISO 14001
- ISO 9001
- ISO 18001
- FSC® Chain of Custody Certification
- PEFC[®] Chain of Custody (Lyndon Design)
- FIRA Membership
- FISP Full Membership
- Returnable Packaging: CFC & HCFC Free





🛆 CO, Measure

N.B. N.B. Carbon Footprint calculations made cover the cradle-to-gate phases of a typical product lifecycle assessment. The calculations are based on Boss operational data and average emission factors validated by thirdparty open data sources.





Q Material Data & Environmental Breakdown

PAL/5/HAT

🛆 Recycled Content 🛆 Recyclable Content

Disclaimer: This data is based on

Numbers may vary based on the exact options selected.

- Metal base frame available in Black
- Available in fabric or leather

 Seat Height 440-560 mm 790-910 mm 17.5-22 inches



675 mm 26.5 inches

LOUNGE

Environmental & Specification Data



PLL/1

Product Description

The Paloma family offers adaptability in a world in which the old boundaries that defined the working day have changed. Ergonomic comfort combines with world-class attention to detail and a choice of finishes and options to bring you a range of seating that is every bit as agile as your workplace

Crafted contours enhanced by beautiful upholstery. With its essential quality and timeless design, Paloma is tailor-made for the modern workspace

Product Specification

- Paloma Lounge chair
- Steel 4 leg • Metal base frame available in any of
- the standard 8 Boss RAL colours. • Available in fabric or leather
- Two Tone options also available POA
- 710 mm 28 inches Depth 680 mm 26.75 inches

Product Dimensions

Height

• Width

755 mm

29.75 inches

- Seat Height 440 mm 17.5 inches
- Seat Width 590 mm 23.25 inches
- Seat Depth 510 mm 20 inches

WOC Emission Tests

This product is tested and is compliant with:

Seating Clean Air Gold ANSI/BIFMA e3-2019e, Sections 7.6.1, 7.6.2, 7.6.3.

Technical Certifications

This product is currently under test and will be updated when the results become available.

٢ **Fire Requirements**

Polyurethane foam meets BS 5852: Part 2 We recommend the use of wool or BS EN 1021-Crib 5 synthetic fabrics

Product Assets

We have a range of assets available for this and other products that you can find via this link: Resource Library

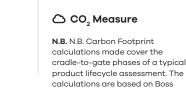
Company Certifications & Accreditations

Boss Design have achieved the following standards and accreditations:

- ISO 14001
- ISO 9001
- ISO 18001
- FSC® Chain of Custody Certification
- PEFC[®] Chain of Custody (Lyndon Design)
- FIRA Membership
- FISP Full Membership
- Returnable Packaging: CFC & HCFC Free







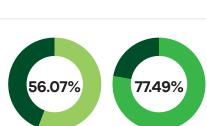
operational data and average emission factors validated by thirdparty open data sources.

36.10 kg CO₂e



🛆 Recycled Content 🛆 Recyclable Content

Disclaimer: This data is based on PLL/1 Numbers may vary based on the exact options selected.



Q Material Data & Environmental Breakdown

Materials	Weight (kg)	Weight (%)	Recycled Content (%)	Recyclability (%)	Provenance
CMHR Foam	2.83	22.51	0	0	UK
Mild Steel	7.05	56.07	100	100	UK
Plywood	2.68	21.32	0	100	UK
PE	0.013	0.10	0	100	Sweden
Totals	12.57kg	100%	56.07%	77.49%	

Declare.



Environmental & Specification Data



PLL/2

Product Description

The Paloma family offers adaptability in a world in which the old boundaries that defined the working day have changed. Ergonomic comfort combines with world-class attention to detail and a choice of finishes and options to bring you a range of seating that is every bit as agile as your workplace

Crafted contours enhanced by beautiful upholstery. With its essential quality and timeless design, Paloma is tailor-made for the modern workspace

Product Specification

- Paloma Meeting chair
- Steel sled
- Metal sled base frame available in any of the standard 8 Boss RAL colours.
- Available in fabric or leather
- 710 mm • Two Tone options also available - POA 28 inches Depth

Product Dimensions

Height

• Width

755 mm

680 mm

26.75 inches

29.75 inches

Seat Height 440 mm 17.5 inches

- Seat Width 590 mm 23.25 inches
- Seat Depth 510 mm 20 inches

WOC Emission Tests

This product is tested and is compliant with:

Seating Clean Air Gold ANSI/BIFMA e3-2019e, Sections 7.6.1, 7.6.2, 7.6.3.

Technical Certifications

This product is currently under test and will be updated when the results become available.

٢ **Fire Requirements**

Polyurethane foam meets BS 5852: Part 2 We recommend the use of wool or BS EN 1021-Crib 5 synthetic fabrics

Product Assets

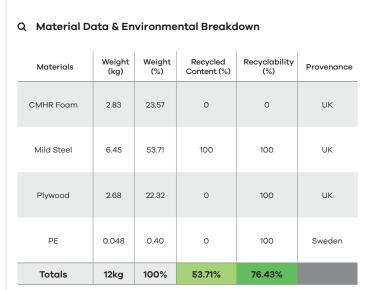
We have a range of assets available for this and other products that you can find via this link: Resource Library

Company Certifications & Accreditations

Boss Design have achieved the following standards and accreditations:

- ISO 14001
- ISO 9001
- ISO 18001
- FSC® Chain of Custody Certification
- PEFC[®] Chain of Custody (Lyndon Design)
- FIRA Membership
- FISP Full Membership
- Returnable Packaging: CFC & HCFC Free







N.B. N.B. Carbon Footprint calculations made cover the cradle-to-gate phases of a typical product lifecycle assessment. The calculations are based on Boss operational data and average emission factors validated by thirdparty open data sources.

35.50 kg CO₂e









🛆 Recycled Content 🛆 Recyclable Content

Disclaimer: This data is based on PLL/2 Numbers may vary based on the exact options selected.

53.71% 76.43%

Environmental & Specification Data



PLL/3

Product Description

The Paloma family offers adaptability in a world in which the old boundaries that defined the working day have changed. Ergonomic comfort combines with world-class attention to detail and a choice of finishes and options to bring you a range of seating that is every bit as agile as your workplace

Crafted contours enhanced by beautiful upholstery. With its essential quality and timeless design, Paloma is tailor-made for the modern workspace

Product Specification

Paloma Lounge chair

- Timber 4 leg option
- Available in fabric or leather • Two Tone options also available - POA

Product Dimensions

Height 755 mm 29.75 inches

- Seat Height 440 mm 17.5 inches • Seat Width
- 590 mm 23.25 inches
- Depth 660 mm 26 inches

• Width

710 mm

28 inches

• Seat Depth 510 mm 20 inches

WOC Emission Tests

This product is tested and is compliant with:

Seating Clean Air Gold ANSI/BIFMA e3-2019e, Sections 7.6.1, 7.6.2, 7.6.3.

Technical Certifications

This product is currently under test and will be updated when the results become available.

٢ **Fire Requirements**

Polyurethane foam meets BS 5852: Part 2 We recommend the use of wool or BS EN 1021-Crib 5 synthetic fabrics

Product Assets

We have a range of assets available for this and other products that you can find via this link: Resource Library

Company Certifications & Accreditations

Boss Design have achieved the following standards and accreditations:

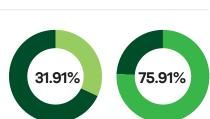
- ISO 14001
- ISO 9001
- ISO 18001
- FSC® Chain of Custody Certification
- PEFC[®] Chain of Custody (Lyndon Design)
- FIRA Membership
- FISP Full Membership
- Returnable Packaging: CFC & HCFC Free





🛆 Recycled Content 🛆 Recyclable Content

Disclaimer: This data is based on PLL/3 Numbers may vary based on the exact options selected.



Q Material Data & Environmental Breakdown

Materials	Weight (kg)	Weight (%)	Recycled Content (%)	Recyclability (%)	Provenance
CMHR Foam	2.83	24.09	0	0	UK
Mild Steel	3.75	31.91	100	100	UK
Plywood	2.68	22.81	0	100	UK
Oak	2.49	21.19	0	100	Germany
Totals	kg	100%	31.91%	75.91%	

🛆 CO, Measure

N.B. N.B. Carbon Footprint calculations made cover the cradle-to-gate phases of a typical product lifecycle assessment. The calculations are based on Boss operational data and average emission factors validated by thirdparty open data sources.







Environmental & Specification Data



PLL/4

Product Description

The Paloma family offers adaptability in a world in which the old boundaries that defined the working day have changed. Ergonomic comfort combines with world-class attention to detail and a choice of finishes and options to bring you a range of seating that is every bit as agile as your workplace.

Crafted contours enhanced by beautiful upholstery. With its essential quality and timeless design, Paloma is tailor-made for the modern workspace

Product Specification

- Paloma Lounge chair
- 4 Star Base
- Metal base frame available in any of the standard 8 Boss RAL colours for an additional upcharge
- · Available in fabric or leather
- Two Tone options also available POA

Product Dimensions

Height

• Width

Depth

665 mm

26 inches

735 mm

29 inches

710 mm

28 inches

Seat Height 440 mm 17.5 inches

- Seat Width 590 mm 23.25 inches
- Seat Depth 510 mm 20 inches

WOC Emission Tests

This product is tested and is compliant with:

Seating Clean Air Gold ANSI/BIFMA e3-2019e, Sections 7.6.1, 7.6.2, 7.6.3.

Technical Certifications

BS EN 16139: 2013 TL1 BIFMA X5.4

٢ Fire Requirements

Polyurethane foam meets BS 5852: Part 2 We recommend the use of wool or BS EN 1021-Crib 5 synthetic fabrics

Product Assets

We have a range of assets available for this and other products that you can find via this link: Resource Library

Company Certifications & Accreditations

Boss Design have achieved the following standards and accreditations:

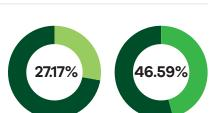
- ISO 14001
- ISO 9001
- ISO 18001
- FSC® Chain of Custody Certification
- PEFC[®] Chain of Custody (Lyndon Design)
- FIRA Membership
- FISP Full Membership
- Returnable Packaging: CFC & HCFC Free





🛆 Recycled Content 🛆 Recyclable Content

Disclaimer: This data is based on PLL/4 Numbers may vary based on the exact options selected.



Q Material Data & Environmental Breakdown

Materials	Weight (kg)	Weight (%)	Recycled Content (%)	Recyclability (%)	Provenance
CMHR Foam	2.83	20.51	0	0	UK
Mild Steel	3.75	27.17	100	100	UK
Plywood	2.68	19.42	0	100	UK
Steel	0.16	1.16	100	100	-
Aluminium	4.21	30.51	33	100	Italy
PVC	0.004	0.03	0	100	-
Nylon	0.006	0.04	0	0	Germany
Totals	13.79kg	100%	27.17%	46.59%	



N.B. N.B. Carbon Footprint calculations made cover the cradle-to-gate phases of a typical product lifecycle assessment. The calculations are based on Boss operational data and average emission factors validated by thirdparty open data sources.

61.82 kg CO₂e





PLUSH

Environmental & Specification Data



PLP/1

Product Description

The Paloma family offers adaptability in a world in which the old boundaries that defined the working day have changed. Ergonomic comfort combines with world-class attention to detail and a choice of finishes and options to bring you a range of seating that is every bit as agile as your workplace

Crafted contours enhanced by beautiful upholstery. With its essential quality and timeless design, Paloma is tailor-made for the modern workspace

Product Specification

Paloma Plush Lounge chair

🛆 Recycled Content 🛆 Recyclable Content

PLP/1

Disclaimer: This data is based on

Numbers may vary based on the

Q Material Data & Environmental Breakdown

exact options selected.

- Ruched fabric back detail
- Steel 4 leg
- Metal base frame available in any of the standard 8 Boss RAL colours.
- · Available in fabric or leather
- Two Tone options also available POA

Product Dimensions

Height 755 mm 29.75 inches

• Width

Depth

56.07%

710 mm

680 mm

26.75 inches

28 inches

17.5 inches • Seat Width 590 mm

Seat Height

440 mm

- 23.25 inches • Seat Depth
 - 510 mm 20 inches

77.49%

WOC Emission Tests

Seating Clean Air Gold

This product is tested and is compliant with:

ANSI/BIFMA e3-2019e, Sections 7.6.1, 7.6.2, 7.6.3.

Technical Certifications

This product is currently under test and will be updated when the results become available

٢ **Fire Requirements**

Polyurethane foam meets BS 5852: Part 2 We recommend the use of wool or BS EN 1021-Crib 5 synthetic fabrics

Product Assets

We have a range of assets available for this and other products that you can find via this link: Resource Library

Company Certifications & Accreditations

Boss Design have achieved the following standards and accreditations:

- ISO 14001
- ISO 9001
- ISO 18001
- FSC® Chain of Custody Certification
- PEFC[®] Chain of Custody (Lyndon Design)
- FIRA Membership
- FISP Full Membership
- Returnable Packaging: CFC & HCFC Free





Weight Weight (%) Recycled Recyclability Materials Provenance (kg) Content (%) (%) CMHR Foam 2.83 22.51 0 0 UK Mild Steel 7.05 56.07 100 100 UK 21.32 Plywood 2.68 0 100 UK PE 0.013 0.10 0 100 Sweden 12.57kg 100% 56.07% Totals 77.49%

🛆 CO, Measure

N.B. N.B. Carbon Footprint calculations made cover the cradle-to-gate phases of a typical product lifecycle assessment. The calculations are based on Boss operational data and average emission factors validated by thirdparty open data sources.

36.10 kg CO₂e



Environmental & Specification Data



PLP/2

Product Description

The Paloma family offers adaptability in a world in which the old boundaries that defined the working day have changed. Ergonomic comfort combines with world-class attention to detail and a choice of finishes and options to bring you a range of seating that is every bit as agile as your workplace

Crafted contours enhanced by beautiful upholstery. With its essential quality and timeless design, Paloma is tailor-made for the modern workspace

Product Specification

- Paloma Plush Lounge chair
- Ruched fabric back detail
- Steel sled
- Metal sled base frame available in any of the standard 8 Boss RAL colours.
- Available in fabric or leather
- Two Tone options also available POA

Product Dimensions

Height 755 mm 29.75 inches

• Width

Depth

710 mm

680 mm

26.75 inches

28 inches

17.5 inches • Seat Width 590 mm

 Seat Height 440 mm

- 23.25 inches • Seat Depth
- 510 mm 20 inches

WOC Emission Tests

Seating Clean Air Gold

This product is tested and is compliant with:

ANSI/BIFMA e3-2019e, Sections 7.6.1, 7.6.2, 7.6.3.

Technical Certifications

This product is currently under test and will be updated when the results become available.

٢ **Fire Requirements**

Polyurethane foam meets BS 5852: Part 2 We recommend the use of wool or BS EN 1021-Crib 5 synthetic fabrics

Product Assets

We have a range of assets available for this and other products that you can find via this link: Resource Library

Company Certifications & Accreditations

Boss Design have achieved the following standards and accreditations:

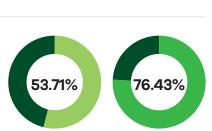
- ISO 14001
- ISO 9001
- ISO 18001
- FSC® Chain of Custody Certification
- PEFC[®] Chain of Custody (Lyndon Design)
- FIRA Membership
- FISP Full Membership
- Returnable Packaging: CFC & HCFC Free





🛆 Recycled Content 🛆 Recyclable Content

Disclaimer: This data is based on PLP/2 Numbers may vary based on the exact options selected.



Q Material Data & Environmental Breakdown

Materials	Weight (kg)	Weight (%)	Recycled Content (%)	Recyclability (%)	Provenance
CMHR Foam	2.83	23.57	0	0	UK
Mild Steel	6.45	53.71	100	100	UK
Plywood	2.68	22.32	0	100	UK
PE	0.048	0.40	0	100	Sweden
Totals	12kg	100%	53.71%	76.43%	

🛆 CO, Measure N.B. N.B. Carbon Footprint

calculations made cover the

cradle-to-gate phases of a typical

product lifecycle assessment. The calculations are based on Boss operational data and average emission factors validated by thirdparty open data sources.

35.50 kg CO2e





Environmental & Specification Data



PLP/3

Product Description

The Paloma family offers adaptability in a world in which the old boundaries that defined the working day have changed. Ergonomic comfort combines with world-class attention to detail and a choice of finishes and options to bring you a range of seating that is every bit as agile as your workplace

Crafted contours enhanced by beautiful upholstery. With its essential quality and timeless design, Paloma is tailor-made for the modern workspace

Product Specification

- Paloma Plush Lounge chair
- Ruched fabric back detail
- Timber 4 leg option
- Available in fabric or leather



Product Dimensions

Height

755 mm

29.75 inches

Seat Height 440 mm 17.5 inches

- Seat Width 590 mm 23.25 inches
- Seat Depth 510 mm 20 inches

WOC Emission Tests

Seating Clean Air Gold

This product is tested and is compliant with:

ANSI/BIFMA e3-2019e, Sections 7.6.1, 7.6.2, 7.6.3.

Technical Certifications

This product is currently under test and will be updated when the results become available.

٢ **Fire Requirements**

Polyurethane foam meets BS 5852: Part 2 We recommend the use of wool or BS EN 1021-Crib 5 synthetic fabrics

Product Assets

We have a range of assets available for this and other products that you can find via this link: Resource Library

Company Certifications & Accreditations

Boss Design have achieved the following standards and accreditations:

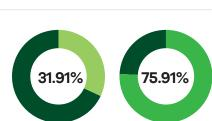
- ISO 14001
- ISO 9001
- ISO 18001
- FSC® Chain of Custody Certification
- PEFC[®] Chain of Custody (Lyndon Design)
- FIRA Membership
- FISP Full Membership
- Returnable Packaging: CFC & HCFC Free





🛆 Recycled Content 🛆 Recyclable Content

Disclaimer: This data is based on PLP/3 Numbers may vary based on the exact options selected.



Q Material Data & Environmental Breakdown

Materials	Weight (kg)	Weight (%)	Recycled Content (%)	Recyclability (%)	Provenance
CMHR Foam	2.83	24.09	0	0	UK
Mild Steel	3.75	31.91	100	100	UK
Plywood	2.68	22.81	0	100	UK
Oak	2.49	21.19	0	100	Germany
Totals	kg	100%	31.91%	75.91%	



N.B. N.B. Carbon Footprint calculations made cover the cradle-to-gate phases of a typical product lifecycle assessment. The calculations are based on Boss operational data and average emission factors validated by thirdparty open data sources.







Environmental & Specification Data



PLP/4

Product Description

The Paloma family offers adaptability in a world in which the old boundaries that defined the working day have changed. Ergonomic comfort combines with world-class attention to detail and a choice of finishes and options to bring you a range of seating that is every bit as agile as your workplace

Crafted contours enhanced by beautiful upholstery. With its essential quality and timeless design, Paloma is tailor-made for the modern workspace

Product Specification

Paloma Plush Lounge chair

• Metal base frame available in any of

the standard 8 Boss RAL colours for an

• Two Tone options also available - POA

• Ruched fabric back detail

additional up-charge

• Available in fabric or leather

• 4 Star Base

Product Dimensions

Height 735 mm 29 inches

• Width

Depth

665 mm

26 inches

710 mm

28 inches

- 17.5 inches
 - 590 mm 23.25 inches
- 510 mm 20 inches

WOC Emission Tests

This product is tested and is compliant with:

Seating Clean Air Gold ANSI/BIFMA e3-2019e, Sections 7.6.1, 7.6.2, 7.6.3.



BS EN 16139: 2013 TL1 BIFMA X5.4

٢ Fire Requirements

Polyurethane foam meets BS 5852: Part 2 We recommend the use of wool or BS EN 1021-Crib 5 synthetic fabrics

Product Assets

We have a range of assets available for this and other products that you can find via this link: Resource Library

Company Certifications & Accreditations

Boss Design have achieved the following standards and accreditations:

- ISO 14001
- ISO 9001
- ISO 18001
- FSC® Chain of Custody Certification
- PEFC[®] Chain of Custody (Lyndon Design)
- FIRA Membership
- FISP Full Membership

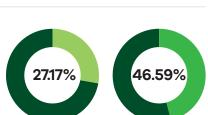
Declare.

• Returnable Packaging: CFC & HCFC Free





Disclaimer: This data is based on PLP/4 Numbers may vary based on the exact options selected.



Q Material Data & Environmental Breakdown

Materials	Weight (kg)	Weight (%)	Recycled Content (%)	Recyclability (%)	Provenance
CMHR Foam	2.83	20.51	0	0	UK
Mild Steel	3.75	27.17	100	100	UK
Plywood	2.68	19.42	0	100	UK
Steel	0.16	1.16	100	100	-
Aluminium	4.21	30.51	33	100	Italy
PVC	0.004	0.03	0	100	-
Nylon	0.006	0.04	0	0	Germany
Totals	13.79kg	100%	27.17%	46.59%	

🛆 CO, Measure

N.B. N.B. Carbon Footprint calculations made cover the cradle-to-gate phases of a typical product lifecycle assessment. The calculations are based on Boss operational data and average emission factors validated by thirdparty open data sources.





• Seat Width

• Seat Depth